

Journal of Advanced Zoology

ISSN: 0253-7214

Volume 44 Issue S-3 Year 2023 Page 899:906

A Study to Assess Knowledge, Attitude and Practice Regarding Tuberculosis among Tuberculosis Patients at Health Centre Nadiad

Ms. Dhara Vyas^{1*}, Ms. Nivruti Patel², Ms. Princy Mecwan³, Mr. Rahul Makwana⁴, Mr. Raju Thakor⁵, Ms. Riddhi Dalwadi⁶

¹Associate Professor cum HOD Child Health Nursing, Dinsha Patel College of Nursing.

²Second year Post Basic B.sc Nursing, Dinsha Patel College of Nnursing, Nadiad.

Email: dharasmile24@gmail.com¹

*Corresponding author's E-mail: dharasmile24@gmail.com

Article History	Abstract

Received: 06 June 2023 Revised: 09 September 2023 Accepted:12 October2023

Tuberculosis is well known contagious infection that spreads though the inhalation of droplet produced by the coughs or sneezes of and infected person. TB usually affect the lungs (pulmonary TB) but can also affect multiple other organs Aims: To Assess the level of Knowledge, Attitude, and Practice among Tuberculosis Patients. Methodology: A quantitative study was conducted among 100 tuberculosis patients of selected health center Nadiad city by using purposive sampling technique. Data were obtained using knowledge questionnaire (19), Likert's attitude scale (10) and practice questionnaire (10) with interview technique. Descriptive statics were used to analyze the demographic data. Result: In this study total 100 tuberculosis patients are participated the result revealed than 14(14%) tuberculosis patients have good knowledge, 66(66%) tuberculosis patients have average knowledge, and 20(20%) tuberculosis patients have poor knowledge, about attitude the shoes that 21(21%) tuberculosis patients have favorable attitude,3(3%) tuberculosis patients have unfavorable attitude and 76(76%) patients have Moderate attitude about practice shows that 20(20%) tuberculosis patients have good practices, 1(1%) tuberculosis patients have poor practices and 79(79%) average practice. The finding tuberculosis patient having good knowledge, Moderate attitudes, and average practice. Conclusion: In this study, the knowledge of patients about TB were found

Conclusion: In this study, the knowledge of patients about TB were found within a low level of perception. Therefore, implementation of health education and awareness program are required to reduce the prevalence of TB.

Available online at: https://jazindia.com

CC License CC-BY-NC-SA 4.0

Keywords: Knowledge, Attitude and Practice, Tuberculosis center.

1. Introduction

Even though tuberculosis is a treatable and preventable disease, it is the second most common cause of death attributed to infectious disease. Globally 9.4 million incidents and 14 million prevalent cases (Orainey, 2013). The global burden of tuberculosis is enormous. There were an estimated 8.7 million cases of TB in 2011 and 1.4million TB deaths. Most of the cases were reported from Asia (59%) and Africa (26%). The millennium development goals set a target to hard and revers the incidents of the disease by 2015. Global incident rate have been falling although slowly over the past few years in various region of the world (Al-Orainey rt al., 2013).

Tb usually affects the lungs (pulmonary TB) but can also affect multiple organs. In 2020 the number of people infected with TB was estimated to be 9.9 million worldwide with drop of 18% from 2019 and an increased in mortality rate (Almalki et al., 2022). Furthermore, many visitors come from TB endemic

Ares to worship and practice their rituals under circumstances believed to increase the risk of TB transmission (Esmael et al., 2013). Standardizing the approach to tuberculosis diagnosis treatment that is recommended by the World Health Organization allowed more than 36 million people to be cured between 1995 & 2008, Averting up to 6 million deaths but TB remain severe global public health threat & scientist say superbug strains of the disease are gaining ground in some countries, according to series of studies in the lancet (Dorji et al., 2020).

Objectives

To assess the knowledge, attitude, practice regarding tuberculosis among tuberculosis patients at health center Nadiad. To association between selected demographic variable and knowledge.

2. Material and Methods

A quantitative descriptive study was conducted among tuberculosis patient from the selected health center Nadiad. A 100 sample were taken by purposive sampling technique. A structured questioner (19), Likert attitude scale (10), practice questionnaires (10) were developed to collect the data.

The inclusive criteria was tuberculosis patients who are willingly to participate in the study, tuberculosis patient who are available at the time of data collection, tuberculosis patient who are above 20 years of age, tuberculosis patient who are understand Hindi, Gujrati, English language. The exclusive criteria tuberculosis patient who are critically and mentally ill. The data was analyzed by using descriptive statistics such as a average and standard deviation. The collected data was represented in the form of table and figure.

3. Result and Discussion

Section-I

Analysis and Interpretation of Demographic Data

Table 1: Frequency and distribution of sample based on demographic data. (N=100)

Demographic data	F	%
Age		
Below 30 years	21	21%
30-40 years	33	33%
40-50 years	24	24%
Above 50 years	22	22%
Gender		
Male	49	49%
Female	51	51%
Others	0	0%
Education		
Non formal education	9	9%
Primary education	43	43%
Secondary education	27	27%
Higher secondary	19	19%
Graduate or above	2	2%
Occupation		
Businessman	7	7%
Government	13	13%
Private	20	20%
Labor	33	33%
Farmar	24	24%
At home	3	3%
Religion		
Hindu	65	65%
Muslim	20	20%
Christian	12	12%
Others	3	3%

Urban Rural 76 76% 76% Rural 76 76% 76% Habit Smoking 18 18% Tabaco chewing 37 37% Alcohol consumers 13 13% All the above 29 29% No any 3 3% Marital status Married 68 68% 68% Umarried 22 22% Divorced 7 7 7% Widows 3 3% Monthly income Less than 10,000 Rs 46 46% 10,000 to 20,000 Rs 31 31% 20,000 to 30,000 Rs 9 9 9% Above 30,000 Rs 14 14% Number of the family 2 2 22 22% 3 18 18 18% 4 27 27% More than 4 27 27% More than 4 33 33% Previous history of TB Yes 46 46% No 54 54% When did you get tuberculosis? 6 months 52 52% 1 years 31 31% 2 years 9 9% More than 2 years 8 8% Family history of TB Yes 30 30% No 70 70% Other chronic illness HIV/AIDS 3 3 3% Diabetes mellitus 14 14% COPD 15 15% Hypertension 21 21%	Residency		
Habit Smoking 18		24	24%
Smoking 18 18% Tabaco chewing 37 37% Alcohol consumers 13 13% All the above 29 29% No any 3 3% Marital status 3 3% Married 68 68% Unmarried 22 22% Divorced 7 7% Widows 3 3% Monthly income 46 46% Less than 10,000 Rs 46 46% 10,000 to 20,000 Rs 31 31% 20,000 to 30,000 Rs 9 9% Above 30,000 Rs 14 14% Number of the family 2 22 22% 3 18 18% 4 27 27% More than 4 33 33% Previous history of TB 46 46% Yes 46 46% No 54 54% When did you get tuberculosis? 8 </td <td>Rural</td> <td>76</td> <td>76%</td>	Rural	76	76%
Tabaco chewing Alcohol consumers All the above All the above No any No any Marital status Married Married Mowred Midows Monthly income Less than 10,000 Rs 10,000 to 20,000 Rs Above 30,000 Rs Number of the family 2 2 2 2 2 2 3 3 18 18 18 4 4 27 27 27% More than 4 33 33% When did you get tuberculosis? 6 months 1 years Family history of TB Yes More than 2 years Family history of TB Yes No More than 2 years Family history of TB Yes No No Other chronic illness HIV/AIDS Diabetes mellitus 14 14% COPD Hypertension 3 37 37% 37% 37% 37% 37% 37% 46 68 68% 68% 68% 68% 68% 68% 68% 68% 68%	Habit		
Tabaco chewing 37 37% Alcohol consumers 13 13% All the above 29 29% No any 3 3% Marital status 3 3% Married 68 68% Unmarried 22 22% Divorced 7 7% Widows 3 3% Monthly income 2 22 Less than 10,000 Rs 46 46% 10,000 to 20,000 Rs 31 31% 20,000 to 30,000 Rs 9 9% Above 30,000 Rs 14 14% Number of the family 2 22 22% 2 2 22 22% 3 18 18% 4 27 27% More than 4 33 33% Previous history of TB 46 46% Yes 46 46% No 54 54% When did you get tuberculosis? 8 8% 6 months 52 52% <tr< td=""><td>Smoking</td><td>18</td><td>18%</td></tr<>	Smoking	18	18%
All the above		37	37%
No any 3 3% Marital status 68 68% Unmarried 22 22% Divorced 7 7% Widows 3 3% Monthly income 2 46 46% Less than 10,000 Rs 46 46% 46% 10,000 to 20,000 Rs 31 31% 20,000 to 30,000 Rs 9 9% Above 30,000 Rs 14 14% No No <td>Alcohol consumers</td> <td>13</td> <td>13%</td>	Alcohol consumers	13	13%
Marital status 68 68% Unmarried 22 22% Divorced 7 7% Widows 3 3% Monthly income 3 3% Less than 10,000 Rs 46 46% 10,000 to 20,000 Rs 31 31% 20,000 to 30,000 Rs 9 9% Above 30,000 Rs 14 14% Number of the family 2 22 22% 3 18 18% 4 27 27% 27% More than 4 33 33% Previous history of TB Yes 46 46% No 54 54% When did you get tuberculosis? 52 52% 6 months 52 52% 1 years 31 31% 2 years 9 9% More than 2 years 8 8% Family history of TB Yes 30 30% No 70 70% 70% Other chronic illness HIV/AIDS 3 3	All the above	29	29%
Marital status 68 68% Unmarried 22 22% Divorced 7 7% Widows 3 3% Monthly income 3 3% Less than 10,000 Rs 46 46% 10,000 to 20,000 Rs 31 31% 20,000 to 30,000 Rs 9 9% Above 30,000 Rs 14 14% Number of the family 2 22 22% 3 18 18% 4 27 27% 27% More than 4 33 33% Previous history of TB Yes 46 46% No 54 54% When did you get tuberculosis? 54 54% 6 months 52 52% 1 years 31 31% 2 years 9 9% More than 2 years 8 8% Family history of TB Yes 30 30% No 70 70% Other chronic illness HIV/AIDS 3 3%	No any	3	3%
Unmarried Divorced 7 7%			
Divorced 7 7% Widows 3 3% Monthly income	Married	68	68%
Widows 3 3% Monthly income 46 46% Less than 10,000 Rs 46 46% 10,000 to 20,000 Rs 31 31% 20,000 to 30,000 Rs 9 9% Above 30,000 Rs 14 14% Number of the family 2 22 22% 3 18 18% 4 27 27% 27% More than 4 33 33% Previous history of TB 46 46% 46% No 54 54% When did you get tuberculosis? 54 54% 6 months 52 52% 1 years 31 31% 2 years 9 9% More than 2 years 8 8% Family history of TB 30 30% No 70 70% Other chronic illness 3 3% HIV/AIDS 3 3% Diabetes mellitus 14 14% COPD 15 15% Hypertension <t< td=""><td>Unmarried</td><td>22</td><td>22%</td></t<>	Unmarried	22	22%
Monthly income 46 46% Less than 10,000 Rs 46 46% 10,000 to 20,000 Rs 31 31% 20,000 to 30,000 Rs 9 9% Above 30,000 Rs 14 14% Number of the family 2 22 22% 3 18 18% 4 4 27 27% 27% More than 4 33 33% 33% Previous history of TB 46 46% 46% No 54 54% When did you get tuberculosis? 52 52% 6 months 52 52% 1 years 31 31% 2 years 9 9% More than 2 years 8 8% Family history of TB 8 8% Yes 30 30% No 70 70% Other chronic illness 4 14 14% HIV/AIDS 3 3 3% Diabetes mellitus 14 14% 14% COPD	Divorced	7	7%
Less than 10,000 Rs 46 46% 10,000 to 20,000 Rs 31 31% 20,000 to 30,000 Rs 9 9% Above 30,000 Rs 14 14% Number of the family 2 22 22% 3 18 18% 4 27 27% More than 4 33 33% Previous history of TB 46 46% Yes 46 46% No 54 54% When did you get tuberculosis? 52 52% 6 months 52 52% 1 years 31 31% 2 years 9 9% More than 2 years 8 8% Family history of TB 30 30% Yes 30 30% No 70 70% Other chronic illness 4 14 14% HIV/AIDS 3 3% Diabetes mellitus 14 14% COPD 15 15% Hypertension 21 21%	Widows	3	3%
Less than 10,000 Rs 46 46% 10,000 to 20,000 Rs 31 31% 20,000 to 30,000 Rs 9 9% Above 30,000 Rs 14 14% Number of the family 2 22 22% 3 18 18% 4 27 27% More than 4 33 33% Previous history of TB 46 46% Yes 46 46% No 54 54% When did you get tuberculosis? 52 52% 6 months 52 52% 1 years 31 31% 2 years 9 9% More than 2 years 8 8% Family history of TB 30 30% Yes 30 30% No 70 70% Other chronic illness 4 14 14% HIV/AIDS 3 3% Diabetes mellitus 14 14% COPD 15 15% Hypertension 21 21%	Monthly income		
20,000 to 30,000 Rs 9 9% Above 30,000 Rs 14 14% Number of the family 2 22 22% 3 18 18% 4 27 27% More than 4 33 33% Previous history of TB Yes 46 46% No 54 54% When did you get tuberculosis? 52 52% 6 months 52 52% 1 years 31 31% 2 years 9 9% More than 2 years 8 8% Family history of TB 30 30% No 70 70% Other chronic illness HIV/AIDS 3 3% Diabetes mellitus 14 14% COPD 15 15% Hypertension 21 21%		46	46%
Above 30,000 Rs Number of the family 2 22 22% 3 18 18 18% 4 27 27% More than 4 33 33% Previous history of TB Yes 46 46% No 54 54% When did you get tuberculosis? 6 months 52 52% 1 years 31 31% 2 years 9 9% More than 2 years 8 8% Family history of TB Yes 30 30% No 70 70% Other chronic illness HIV/AIDS 3 3 3% Diabetes mellitus 14 14% COPD 15 15% Hypertension 21 21%		31	31%
Number of the family 2 22 22% 3 18 18% 4 27 27% More than 4 33 33% Previous history of TB 46 46% Yes 46 46% No 54 54% When did you get tuberculosis? 52 52% 1 years 31 31% 2 years 9 9% More than 2 years 8 8% Family history of TB 3 30% Yes 30 30% No 70 70% Other chronic illness HIV/AIDS 3 3% Diabetes mellitus 14 14% COPD 15 15% Hypertension 21 21%	20,000 to 30,000 Rs	9	9%
2 22 22% 3 18 18% 4 27 27% More than 4 33 33% Previous history of TB 46 46% Yes 46 46% No 54 54% When did you get tuberculosis? 52 52% 1 years 31 31% 2 years 9 9% More than 2 years 8 8% Family history of TB 8 8% Yes 30 30% No 70 70% Other chronic illness 3 3% HIV/AIDS 3 3% Diabetes mellitus 14 14% COPD 15 15% Hypertension 21 21%	Above 30,000 Rs	14	14%
2 22 22% 3 18 18% 4 27 27% More than 4 33 33% Previous history of TB 46 46% Yes 46 46% No 54 54% When did you get tuberculosis? 52 52% 1 years 31 31% 2 years 9 9% More than 2 years 8 8% Family history of TB 8 8% Yes 30 30% No 70 70% Other chronic illness 3 3% HIV/AIDS 3 3% Diabetes mellitus 14 14% COPD 15 15% Hypertension 21 21%	Number of the family		
4 27 27% More than 4 33 33% Previous history of TB 46 46% Yes 46 46% No 54 54% When did you get tuberculosis? 52 52% 6 months 52 52% 1 years 31 31% 2 years 9 9% More than 2 years 8 8% Family history of TB 30 30% No 70 70% Other chronic illness 3 3% HIV/AIDS 3 3% Diabetes mellitus 14 14% COPD 15 15% Hypertension 21 21%		22	22%
More than 4 33 33% Previous history of TB 46 46% Yes 46 46% No 54 54% When did you get tuberculosis? 52 52% 6 months 52 52% 1 years 31 31% 2 years 9 9% More than 2 years 8 8% Family history of TB 30 30% No 70 70% Other chronic illness 3 3% HIV/AIDS 3 3% Diabetes mellitus 14 14% COPD 15 15% Hypertension 21 21%	3	18	18%
Previous history of TB Yes 46 46% No 54 54% When did you get tuberculosis? 52 52% 6 months 52 52% 1 years 31 31% 2 years 9 9% More than 2 years 8 8% Family history of TB 30 30% Yes 30 30% No 70 70% Other chronic illness HIV/AIDS 3 3% Diabetes mellitus 14 14% COPD 15 15% Hypertension 21 21%	4	27	27%
Yes 46 46% No 54 54% When did you get tuberculosis? 52 52% 6 months 52 52% 1 years 31 31% 2 years 9 9% More than 2 years 8 8% Family history of TB 30 30% No 70 70% Other chronic illness 3 3% HIV/AIDS 3 3% Diabetes mellitus 14 14% COPD 15 15% Hypertension 21 21%	More than 4	33	33%
No 54 54% When did you get tuberculosis? 52 52% 6 months 52 52% 1 years 31 31% 2 years 9 9% More than 2 years 8 8% Family history of TB 30 30% No 70 70% Other chronic illness 3 3% HIV/AIDS 3 3% Diabetes mellitus 14 14% COPD 15 15% Hypertension 21 21%	Previous history of TB		
When did you get tuberculosis? 52 52% 6 months 52 52% 1 years 31 31% 2 years 9 9% More than 2 years 8 8% Family history of TB 30 30% Yes 30 30% No 70 70% Other chronic illness 4 14 HIV/AIDS 3 3% Diabetes mellitus 14 14% COPD 15 15% Hypertension 21 21%	Yes	46	46%
6 months 52 52% 1 years 31 31% 2 years 9 9% More than 2 years 8 8% Family history of TB 30 30% Yes 30 30% No 70 70% Other chronic illness 3 3% HIV/AIDS 3 3% Diabetes mellitus 14 14% COPD 15 15% Hypertension 21 21%	No	54	54%
1 years 31 31% 2 years 9 9% More than 2 years 8 8% Family history of TB 30 30% Yes 30 30% No 70 70% Other chronic illness 3 3% HIV/AIDS 3 3% Diabetes mellitus 14 14% COPD 15 15% Hypertension 21 21%	When did you get tuberculosis?		
2 years 9 9% More than 2 years 8 8% Family history of TB 30 30% Yes 30 70 70% Other chronic illness 3 3% HIV/AIDS 3 3% Diabetes mellitus 14 14% COPD 15 15% Hypertension 21 21%	6 months	52	52%
More than 2 years 8 8% Family history of TB 30 30% Yes 30 30% No 70 70% Other chronic illness 3 3% HIV/AIDS 3 3% Diabetes mellitus 14 14% COPD 15 15% Hypertension 21 21%	1 years	31	31%
Family history of TB 30 30% Yes 30 30% No 70 70% Other chronic illness 3 3% HIV/AIDS 3 3% Diabetes mellitus 14 14% COPD 15 15% Hypertension 21 21%	2 years	9	9%
Yes 30 30% No 70 70% Other chronic illness 3 3% HIV/AIDS 3 3% Diabetes mellitus 14 14% COPD 15 15% Hypertension 21 21%	More than 2 years	8	8%
No 70 70% Other chronic illness 3 3% HIV/AIDS 3 3% Diabetes mellitus 14 14% COPD 15 15% Hypertension 21 21%	Family history of TB		
Other chronic illness HIV/AIDS 3 Diabetes mellitus 14 COPD 15 Hypertension 21 21%	Yes	30	30%
HIV/AIDS 3 3% Diabetes mellitus 14 14% COPD 15 15% Hypertension 21 21%	No	70	70%
Diabetes mellitus 14 14% COPD 15 15% Hypertension 21 21%	Other chronic illness		
COPD 15 15% Hypertension 21 21%	HIV/AIDS	3	3%
Hypertension 21 21%	Diabetes mellitus	14	14%
71	COPD	15	15%
3.7	Hypertension	21	21%
Not any 40 40%	Not any	40	40%
Others 7 7%	Others	7	7%

The table 1 shows that out of 100 samples 33% patients belongs to age between 30 to 40 years, 49% male patients, 43% was primary education, 33% patients occupation is labor work, 65% belongs to Hindu religion, 76% patients from rural residency, 37% patients have a bad habit i.e. Tabacco chewing, 68% patients are married, 46% patients has a less than 10,000Rs monthly income, 33 % patients have a more than 4 family members, 54% patients have no pervious history of tuberculosis, 52% patients get tuberculosis in 6months, 70% patients have no family history of TB, 40% patients have not presents any other chronic illness.

Section-II Analysis and Interpretation of the Data of Structured Knowledge Questionnaires

Table 2: Distribution of sample based on knowledge score. (N=100)

Grade	Score	Frequency	%
Poor	< 50	14	14%
Average	50-60	66	66%
Good	>60	20	20%
Total		100	100%

Table 2 shows that out of 100 samples 14% patients' poor knowledge regarding tuberculosis, 66% patients have a average knowledge regarding tuberculosis, 20% patients have a good knowledge regarding tuberculosis.

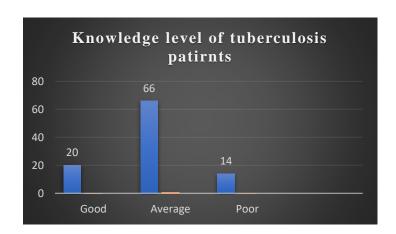


Figure 3: frequency and percentage distribution of sample according to knowledge

Section-III Analysis and interpretation of the data collected Likert's attitude scale

Table 3: Distribution of score on Likert's attitude scale of regarding tuberculosis patients. (N=100)

Attitude	Score	Frequency	%
Unfavorable	< 50	3	3%
Moderate	50-75	76	76%
Favorable	>75	21	21%

Table 3 shows that 3 % Unfavorable attitude, 76% Moderate attitude and 21% Favorable attitude.

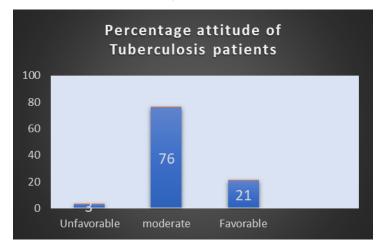


Figure 4: Frequency and percentages distribution of samples according to attitude.

Section-IV Analysis and interpretation of the data Practice questionnaires

Table 5: Distribution of sample based on practice score. (N=100)

Practice	Score	Frequency	%
Poor	0-33	1	1%
Average	33-65	79	79%
Good	>65	20	20%

Table 4 shows that 1% tuberculosis patients follow poor practice,79% patients follow Average practice and 20 % patients follow Good practice.

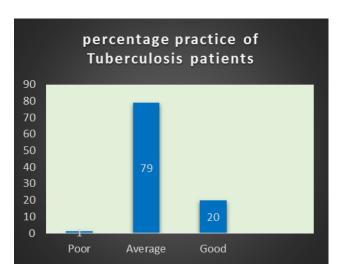


Figure5: Frequency and percentage distribuation of samples according practice.

Section-V To assess association between selected demographic variable and the knowledge among tuberculosis patients

Table 5: Association between knowledge among tuberculosis patients with their selected demographic variables

Demographic		Score		T-4-1	Chi Square	D 17-1
variables	Good	Average	Poor	Total	DF	P-Value
Age						
Below 30year						
30-40 year	6	10	5	21	8.149	0.227
40-50 year	5	24	4	33	DF- 6	
Above 60year	4	15	5	24		
	5	17	0	22		
Gender						
Male	12	35	2	49	8.148	
Female	8	31	12	51	DF-2	0.017
Transgender						

Education						
Nonformal						
education	4	4	1	9		
Primary					11.340	0.183
Secondary	5	31	7	43	DF-8	
Higher secondary	6	15	6	27		
Graduate or above	5	14	0	19		
	0	2	0	2		
Occupation	U	2	U	2		
Businessmen						
Government	1	6	0	7		
Private					7.975	0.63
Labor	5	5	3	13	DF-10	
Farmer			_			
At home	3	14	3	20		
	6	22	5	33		
	5 0	16 3	3	24 3		
Religion	U	3	U	3		
Hindu	10	49	6	65		
Muslim	6	10	4	20	13.414	0.036
Christian	3	7	2	12	DF-6	0.050
Other	1	0	2	3	-	
Residency						
Urban	5	15	4	24	0.229	0.89
Rural	15	51	10	76	DF-2	
Habit						
Smoking	5	11	2	18		
Tobacco chewing	7	23	7	37		
Alcohol consumer	3	9	1	13	3.607	0.89
All of the above	5	20	4	29	DF-8	
No any Marital status	0	3	0	3		
Married	8	51	9	68		
Unmarried	9	10	3	22	15.308	0.017
Divorced	3	2	2	7	DF-6	0.017
Widows	0	3	0	3	21 0	
Monthly Income						
< 10,000 Rs						
10,000 -20,000 Rs	9	24	13	46		
20,000- 30,000 Rs					18.984	0.004
> 30,000 Rs	9	22	0	31	DF-6	
	1	7	1	9		
	1	13	0	14		
No. family member	1	13	U	14		
2						
3						
4	6	13	3	22	11.248	0.080
More than 4	3	9	6	18	DF-6	
	6	21	0	27		
	5	23	5	33		

Previous history of						
TB						
Yes	11	32	3	46	4.219	0.121
No	9	34	11	54	DF-2	
When did you get						
TB						
6 Month	6	40	6	52		
1 Year	8	17	6	31	10.666	0.099
2Years	4	3	2	9	DF-6	
More than 2 years	2	6	0	8		
Family history of TB						
Yes					3.348	
No					DF-2	0.187
	3	21	6	30		
	17	45	8	70		
Other chronic illness						
HIV/AIDS						
Diabetes mellitus						
COPD	1	2	0	3	17.842	0.057
Hypertension					DF-10	
No any	3	8	3	14		
Others						
	2	9	4	15		
	6	9	6	21		
	6	34	0	40		
	2	4	1	7		

Note: S-Significant At 5% Level (I.E., <0.05) NS Not Significant At 5% Level (I.E., P>0.05). The above 4.5 despite statistical significant association of knowledge with gender and monthly family income among tuberculosis patients. There was not significant association with other demographic variables.

4. Conclusion

In knowledge that found 14(14%) tuberculosis patients have good knowledge, 21(21%) have favorable attitude, 20(20%) tuberculosis patients have good practice. There is a statistical significance association of knowledge with gender and economical status of tuberculosis patient.

Ethic Declaration and Consent

Dinsha Patel College of Nursing institute ethics committee review this study and granted ethical approval. Consent has been obtained from all participants.

References

Almalki, M. E., Almuqati, F. S., Alasmari, R., Enani, M. J., Bahwirith, A. A., Alloqmani, A. A., Alqurashi, A., & Hassan-Hussein, A. (2022). A Cross-Sectional Study of Tuberculosis Knowledge, Attitude, and Practice Among the General Population in the Western Region of Saudi Arabia. Cureus, 14(10), e29987. [PubMed] [PMC] Read here

Al-Orainey, I., Alhedaithy, M. A., Alanazi, A. R., Barry, M. A., & Almajid, F. M. (2013). Tuberculosis incidence trends in Saudi Arabia over 20 years: 1991-2010. Annals of Thoracic Medicine, 8, 148–152. [PubMed] [PMC] [Google Scholar] Read here

Al-Orainey, I., Alhedaithy, M. A., Alanazi, A. R., Barry, M. A., & Almajid, F. M. (2013). Tuberculosis incidence trends in Saudi Arabia over 20 years: 1991-2010. Annals of Thoracic Medicine, 8(3), 148-152. [PubMed] [PMC] Read here

- Angelo, A. T., Geltore, T. E., & Asega, T. (2020). Knowledge, Attitude, and Practices Towards Tuberculosis Among Clients Visiting Tepi General Hospital Outpatient Departments, 2019. Infection and Drug Resistance, 13, 4559-4568. Read here
- Dorji, T., Tshering, T., & Wangdi, K. (2020). Assessment of knowledge, attitude, and practice on tuberculosis among teacher trainees of Samtse College of Education, Bhutan. PLoS ONE, 15(11), e0241923. [PubMed] [PMC] Read here
- Esmael, A., Ali, I., Agonafir, M., Desale, A., Yaregal, Z., & Desta, K. (2013). Assessment of patients' knowledge, attitude, and practice regarding pulmonary tuberculosis in eastern Amhara regional state, Ethiopia: cross-sectional study. The American Journal of Tropical Medicine and Hygiene, 88(4), 785-788. [PubMed] [PMC] Read here
- Esmael, A., Ali, I., Agonafir, M., Desale, A., Yaregal, Z., & Desta, K. (2013). Assessment of patients' knowledge, attitude, and practice regarding pulmonary tuberculosis in eastern Amhara regional state, Ethiopia: a cross-sectional study. American Journal of Tropical Medicine and Hygiene, 88(4), 785-788. [PubMed] [PMC] Read here
- FiercePharma. (n.d.). Studies show need for TB research. Website link
- Hussein, I., Sane, J., Soini, H., Vasankari, T., & Lyytikäinen, O. (2019). Tuberculosis knowledge, attitudes, and practices: A cross-sectional study in the Somali population living in Finland. European Journal of Public Health, 29(3), 449-452. Read here
- Karthi, R., & Kumudhavalli, D. (2022). A study to assess the knowledge regarding the management of tuberculosis among tuberculosis patients at a selected PHC, Villupuram, Tamil Nadu.
- Kigozi, N. G., Heunis, J. C., Engelbrecht, M. C., Janse van Rensburg, A. P., & van Rensburg, H. C. J. D. (2017). Tuberculosis knowledge, attitudes, and practices of patients at primary health care facilities in a South African metropolitan: research towards improved health education. BMC Public Health, 17(1), 795. [PubMed] [PMC] Read here
- Laiby, R., Debjani, P., & Prashant, B. (2022). Knowledge, Attitude and Practices Towards Tuberculosis: Study Amongst Urban Adults Visiting the Community Health Center. International Journal of Medicine and Public Health, 12(1), 28-32. Read here
- Legesse, M., Ameni, G., Mamo, G., et al. (2010). Knowledge and perception of pulmonary tuberculosis in pastoral communities in the middle and Lower Awash Valley of Afar region, Ethiopia. BMC Public Health, 10, 187. Read here
- Mukherjee, Abhishek & Moitra, Mohua & Chauhan, Naresh & Vyas, Shailee & Kosambiya, Jayesh. (2022). Knowledge, Attitude and Practices (KAP) on Tuberculosis and health care seeking practices among people living in an urban slum of Surat city: A cross sectional study. 10. 42-45.
- Noé, A., Ribeiro, R. M., Anselmo, R., Maixenchs, M., Sitole, L., Munguambe, K., Blanco, S., le Souef, P., & García-Basteiro, A. L. (2017). Knowledge, attitudes, and practices regarding tuberculosis care among health workers in Southern Mozambique. BMC Pulmonary Medicine, 17(1), 2. Read here
- Sagili, K. D., Satyanarayana, S., & Chadha, S. S. (2016). Is knowledge regarding tuberculosis associated with stigmatizing and discriminating attitudes of the general population towards tuberculosis patients? Findings from a community-based survey in 30 districts of India. PLoS ONE, 11(2), e0147274. [PubMed] [PMC] Read here
- Solliman, M. (2012). Assessment of knowledge towards tuberculosis among the general population in North East Libya. Journal of Applied Pharmaceutical Science, 2, 24-30. Read here