

Journal of Advanced Zoology

ISSN: 0253-7214

Volume 44 Issue S-7 Year 2023 Page 289:294

Antiemetics Commonly Prescribed in Children Undergoing Dental Treatment Under General Anaesthesia- A Retrospective Cohort Study

Amrithaa.B¹, Dr. Lavanya Govindaraju^{2*}

¹Research Associate, Saveetha Dental College, Saveetha Institute of Medical & Technical Science, Saveetha University, Chennai, Tamil Nadu, India, Email: 151801039.sdc@saveetha.com, Phone number: 9629194284 ^{2*}Department of Pedodontics, Saveetha Dental College, Saveetha Institute of Medical & Technical Science, Saveetha University, Chennai, India

*Corresponding Author Email: glaavuu@gmail.com			
Article History	Abstract		
Received: 20 June 2023 Revised: 14 Sept 2023 Accepted: 13 Dec 2023	Background: Postoperative nausea and vomiting (PONV) are the most widely recognized unfavorable impact of pediatric anaesthesia and medical procedure Numerous antiemetic drugs are utilized for preventive treatment. They have different biochemical collaborations and inconveniences, yet there is still a weakness about which drugs are best with the least side effects. Aim: The aim of the current study is to find the antiemetics commonly prescribed in children undergoing dental procedures in general anaesthesia. Materials and Methods: The retrospective study was led in a private dental school, Chennai, India. Moral endorsement was obtained from the Institutional audit board before the beginning of the review. Information was gathered from DIAS (Dental Information Archiving Software) and the board framework records of the children under 18 years old who were treated under broad anaesthesia between September 2020 and February 2021 which was placed in the systemic way. A comfort test of 100 children going through dental treatment under general anaesthesia who were endorsed with antiemetics were remembered for the review. Information gathered with following boundaries like age, gender, antiemetics given. The classification of information was done in excel sheets and imported to SPSS. Results: Among 100 children treated under general anaesthesia, 56 were males and 44 were females. As a total count male were higher with a percentage of 56% when compared to females with 44%. 65% of ondansetron and 35% of metoclopramide antiemetic drugs were commonly prescribed in children undergoing dental treatment in general anaesthesia. Conclusion: There is high-certainty evidence that ondansetron drugs decrease vomiting, and moderate - assurance evidence that metoclopramide drugs probably reduce vomiting.		
CC License CC-BY-NC-SA 4.0	Keywords: Antiemetics, General anaesthesia, ondansetron, metoclopramide, innovative technology		

Introduction:

An antiemetic drug is viable against vomiting and nausea. Antiemetics are utilised to treat motion sickness and can cause effects of opioid analysesics, general sedatives, and chemotherapy coordinated against disease. They are additionally utilized for extreme instances of gastroenteritis, particularly when a patient is dehydrated(1).

Postoperative nausea and vomiting (PONV) is the most widely recognized unfavorable impact of pediatric anaesthesia and medical procedure(2). PONV regularly depicts nausea, vomiting, or regurgitation which will happen beginning inside the post-anaesthesia care unit and going on through the 24 hours following a medical procedure(3). Numerous antiemetic drugs are utilized for preventive treatment. They have different biochemical collaborations and inconveniences, yet there is still a weakness about which drugs are best with the least side effects(4). Different autonomous risk factors have been ensuared in the improvement of pediatric PONV, including higher agony scores postoperatively, the utilisation of opioids for treatment and the utilization of unstable anaesthetics for the support of anaesthesia (5).

Risk factors which could build the PONV frequency are Age more than 3 which could be past history of PONV, history of motion sickness, post-pubertal young ladies, Preoperative tension, Surgical factors, Anaesthesia (technique & drugs utilized in perioperative period) (6). Anaesthesia related factors are involved in creating expanded POV in youngsters. Some of the elements incorporate nitrous oxide, volatile specialists, preoperative opioids, use of anticholinesterase drugs, and preoperative fluids(7). Nitrous oxide could likewise be utilised for anaesthesia in kids without expanding the frequency of POV(8). It is suggested that complete intravenous sedation can be viewed as when children who are at high risk of POV go through a medical procedure that includes a high effect of assembling POV(9). Utilization of anticholinesterase medications might expand POV in kids. In circumstances where a is at high effect of POV, anaesthesia without muscle relaxants will be considered to stay away from the risk of requiring inversion of neuromuscular blockade(10). Intraoperative IV fluids might decrease POV in youngsters after day case a medical procedure, POV in kids could likewise be expanded assuming resilience of oral fluids is required before release from day case a medical surgery(11).

Antiemetics suggested for the prevalence and treatment of PONV in children, incorporating pharmacotherapy with dexamethasone, 5HT-3 receptor antagonist, butyrophenones, prokinetics, anticholinergics and allergy medicines(12). They have different biochemical interactions and risk factors, yet there is still vulnerability about which medications are best with the least incidental effects. Our group has broad information and exploration experience that has converted into good quality distributions(13–32).

The aim of the current study is to find the antiemetics commonly prescribed In children undergoing dental procedures in general anaesthesia.

Materials and Method:

The retrospective study was led in a private dental school, Chennai, India. Moral endorsement was obtained from the Institutional audit board before the beginning of the review.

Information was gathered from DIAS (Dental Information Archiving Software) and the board framework records of the girls and boys under 18 years old who were treated under broad anaesthesia between September 2020 and February 2021 which was placed in the systemic way. A comfort test of 100 children going through dental treatment under general anaesthesia who were endorsed with antiemetics were remembered for the review. Information gathered with following boundaries like age, gender, antiemetics given. The classification of information was done in excel sheet and imported to SPSS.

The gathered information was divided into 3 different age groups as 0-5, 6-10, 11-18 years and was examined utilising SPSS statistical programming V.23. Information analysis was finished utilizing the chi-square test. P value was set 0.05 as level of significance.

Results And Discussion

Among 100 children treated under general anaesthesia, 56 were males and 44 were females. The demographic details are tabulated in Table 1. Ondansetron was administered in 65% of the cases and meta loperamide in 35% of the cases. No statistically significant correlation was found between age, gender and the antiemetic prescribed. (Graph 2 and 3)

	Mean	Standard deviation
Age	0.076	0.763
Gender	0.050	0.499

Table 1 shows the descriptive statistical datas of the physiological parameters where the average mean value of age is 0.076, gender is 0.050 and the average mean of antiemetics prescribed is 0.048

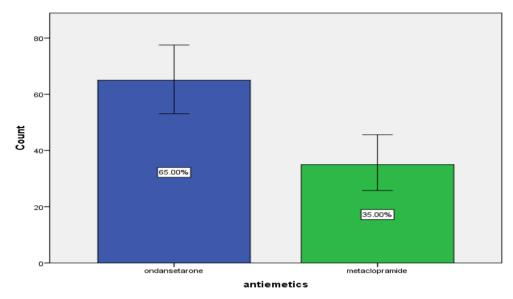


Figure 1: Bar graph represents the antiemetics commonly prescribed in children under general anaesthesia. The X- axis shows the antiemetics commonly prescribed in children and the Y- axis shows the no. of participants. Blue denotes ondansetron and green denotes metoclopramide. 65% are prescribed with ondansetron and 35% are prescribed with metoclopramide in children under general anaesthesia.

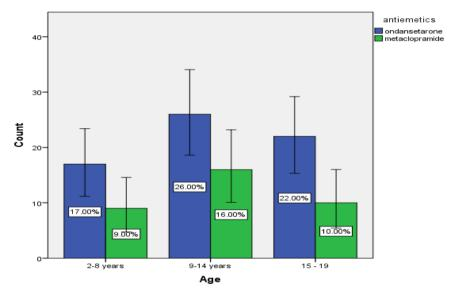


Figure 2: Bar graph represents the correlation between the age and antiemetics commonly prescribed in children. The X- axis shows the age group and Y- axis shows the no. of participants. Blue denotes ondansetron and green denotes metoclopramide. At the age group between 6-10 years, mostly ondansetron antiemetic drugs (26%) are prescribed to children. Chi square test was done and association was not significant (p value- 0.376; p>0.05).

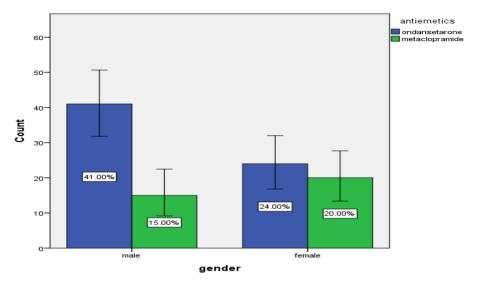


Figure 3: Bar graph represents the correlation between the gender and antiemetics commonly prescribed in children. The X- axis shows the gender and the Y- axis shows the no. of participants. Blue denotes ondansetron and green denotes metoclopramide. In males, mostly ondansetron antiemetic drugs(41%) are prescribed to children. Chi square test was done and association was not significant (p value- 0.482; p>0.05).

Discussion:

Postoperative nausea and vomiting (PONV) are one among the premier common confusions of anaesthesia and without prophylactic intercession happens by around 33% of patients under general anaesthesia. In the current study it was seen that Ondansetron and Metoclopramide are the commonly prescribed antiemetic drugs in children undergoing dental treatment under general anesthesia. Studies have shown that Ondansetron and metoclopramide together with different medications utilized for PONV are viewed as more compelling than either alone(33). The recurrence of extreme nausea within the ondansetron group decreased from 85% to 3.3% while inside the metoclopramide group, diminished from 78.3% to 8.3%. The occurrence of dizziness and nervousness were fundamentally lower inside the ondansetron treated patients(34,35). Managing 4mg ondansetron and 20mg metoclopramide brought about a decline in queasiness seriousness, respectively(36). The antiemetic impacts of ondansetron and metoclopramide are analyzed in different examinations, the consequences of which are in accordance with the current study.

Anyway, a study by Pitts et al. showed that the adequacy of ondansetron and metoclopramide contrasted with the placebo, which shows no huge distinction in diminishing nausea and vomiting within the patients (37). Additionally in this study it was seen that irrespective of age and gender ondansetron was more usually recommended. Recently distributed investigations expressed that concerning the medication's risk factors, ondansetron might be a more reasonable decision for the essential line of treatment for reducing nausea and vomiting in children (38).

Conclusion:

The results of this study propose that there is high-conviction proof that ondansetron drugs reduce vomiting, and moderate-assurance proof that metoclopramide drugs most likely decrease vomiting.

Acknowledgement:

I would like to thank the Department of pedodontics, Saveetha Dental College and Hospitals, Saveetha Institute of Medical and Technical Science, Saveetha University, Chennai for their valuable inputs in this study.

Conflicts Of Interest:

The authors declare no conflict of interest

Source Of Funding:

The present study was supported by the following

- Saveetha Dental College and Hospitals
- Saveetha Institute of Medical and Technical Sciences
- Saveetha University, Chennai
- MUKUNTH PHARMA Pvt Ltd, Chennai

Reference:

- 1. Dochez V, Dimet J, David-Gruselle A, Le Thuaut A, Ducarme G. French family physician experience concerning the outpatient care for women suffering from nausea and vomiting in pregnancy. J Gynecol Obstet Hum Reprod [Internet]. 2017 Apr;46(4):367–71. Available from: http://dx.doi.org/ 10.1016/j.jogoh.2017.02.010
- 2. Urits I, Beth Israel Deaconess Medical Center, Department of Anesthesia, Care C, and Pain Medicine, Harvard Medical School, et al. Postoperative Nausea and Vomiting in Paediatric Anaesthesia [Internet]. The Turkish Journal of Anaesthesiology and Reanimation. 2020. p. 88–95. Available from: http://dx.doi.org/10.5152/tjar.2019.67503
- 3. Viswanath O, Valley Anesthesiology and Pain Consultants, Phoenix, AZ, Department of Anesthesiology, University of Arizona College of Medicine Phoenix, et al. A Pain Medicine Physician's Perspective on Iatrogenic Polypharmacy [Internet]. Vol. 47, Turkish Journal of Anaesthesiology and Reanimation. 2019. p. 357–8. Available from: http://dx.doi.org/10.5152/tjar.2019.77674
- 4. Crozier TA. Anaesthesia for Minimally Invasive Surgery [Internet]. Cambridge University Press; 2004. 197 p. Available from: https://books.google.com/books/about/Anaesthesia_for_Minimally_Invasive_Surge.html?hl=&id=Z_7JwJ61 YCAC
- 5. Sneyd JR, Carr A, Byrom WD, Bilski AJ. A meta-analysis of nausea and vomiting following maintenance of anaesthesia with propofol or inhalational agents. Eur J Anaesthesiol [Internet]. 1998 Jul;15(4):433–45. Available from: http://dx.doi.org/10.1046/j.1365-2346.1998.00319.x
- 6. Mukherjee K, Esuvaranathan V, Streets C, Johnson A, Carr AS. Adenotonsillectomy in children: a comparison of morphine and fentanyl for peri-operative analgesia* [Internet]. Vol. 56, Anaesthesia. 2001. p. 1181–201. Available from: http://dx.doi.org/10.1046/j.1365-2044.2001.02084-4.x
- 7. Goodarzi M, Matar MM, Shafa M, Townsend JE, Gonzalez I. A prospective randomized blinded study of the effect of intravenous fluid therapy on postoperative nausea and vomiting in children undergoing strabismus surgery [Internet]. Vol. 16, Pediatric Anesthesia. 2006. p. 49–53. Available from: http://dx.doi.org/10.1111/j.1460-9592.2005.01693.x
- 8. Davis PJ, Cladis FP. Smith's Anesthesia for Infants and Children E-Book [Internet]. Elsevier Health Sciences; 2016. 1408 p. Available from: https://play.google.com/store/books/details?id=SGljDQAAQBAJ
- 9. Bolton CM, Myles PS, Nolan T, Sterne JA. Prophylaxis of postoperative vomiting in children undergoing tonsillectomy: a systematic review and meta-analysis. Br J Anaesth [Internet]. 2006 Nov;97(5):593–604. Available from: http://dx.doi.org/10.1093/bja/ael256
- 10. Figueredo ED, Canosa LG. Ondansetron in the prophylaxis of postoperative vomiting: a meta-analysis. J Clin Anesth [Internet]. 1998 May;10(3):211–21. Available from: http://dx.doi.org/10.1016/s0952-8180(98)00009-9
- Khalil SN, Roth AG, Cohen IT, Simhi E, Mark Ansermino J, Bolos ME, et al. A Double-Blind Comparison of Intravenous Ondansetron and Placebo for Preventing Postoperative Emesis in 1- to 24-Month-Old Pediatric Patients After Surgery Under General Anesthesia [Internet]. Vol. 101, Anesthesia & Analgesia. 2005. p. 356– 61. Available from: http://dx.doi.org/10.1213/01.ane.0000155261.27335.29
- 12. Domino KB, Anderson EA, Polissar NL, Posner KL. Comparative Efficacy and Safety of Ondansetron, Droperidol, and Metoclopramide for Preventing Postoperative Nausea and Vomiting [Internet]. Vol. 88, Anesthesia & Analgesia. 1999. p. 1370–9. Available from: http://dx.doi.org/10.1097/00000539-199906000-00032
- 13. Subramanyam D, Gurunathan D, Gaayathri R, Vishnu Priya V. Comparative evaluation of salivary malondialdehyde levels as a marker of lipid peroxidation in early childhood caries. Eur J Dent [Internet]. 2018 Jan;12(1):67–70. Available from: http://dx.doi.org/10.4103/ejd.ejd_266_17
- 14. Ramadurai N, Gurunathan D, Samuel AV, Subramanian E, Rodrigues SJL. Effectiveness of 2% Articaine as an anesthetic agent in children: randomized controlled trial. Clin Oral Investig [Internet]. 2019 Sep;23(9):3543–50. Available from: http://dx.doi.org/10.1007/s00784-018-2775-5
- 15. Ramakrishnan M, Dhanalakshmi R, Subramanian EMG. Survival rate of different fixed posterior space maintainers used in Paediatric Dentistry A systematic review [Internet]. Vol. 31, The Saudi Dental Journal. 2019. p. 165–72. Available from: http://dx.doi.org/10.1016/j.sdentj.2019.02.037
- 16. Jeevanandan G, Thomas E. Volumetric analysis of hand, reciprocating and rotary instrumentation techniques in primary molars using spiral computed tomography: An in vitro comparative study. Eur J Dent [Internet]. 2018 Jan;12(1):21–6. Available from: http://dx.doi.org/10.4103/ejd.ejd_247_17
- 17. Princeton B, Santhakumar P, Prathap L. Awareness on Preventive Measures taken by Health Care Professionals Attending COVID-19 Patients among Dental Students. Eur J Dent [Internet]. 2020 Dec;14(S 01):S105–9. Available from: http://dx.doi.org/10.1055/s-0040-1721296
- 18. Saravanakumar K, Park S, Mariadoss AVA, Sathiyaseelan A, Veeraraghavan VP, Kim S, et al. Chemical composition, antioxidant, and anti-diabetic activities of ethyl acetate fraction of Stachys riederi var. japonica (Miq.) in streptozotocin-induced type 2 diabetic mice. Food Chem Toxicol [Internet]. 2021 Jun 26;155:112374. Available from: http://dx.doi.org/10.1016/j.fct.2021.112374
- 19. Wei W, Li R, Liu Q, Devanathadesikan Seshadri V, Veeraraghavan VP, Surapaneni KM, et al. Amelioration of oxidative stress, inflammation and tumor promotion by Tin oxide-Sodium alginate-Polyethylene glycol-Allyl isothiocyanate nanocomposites on the 1,2-Dimethylhydrazine induced colon carcinogenesis in rats. Arabian Journal of Chemistry [Internet]. 2021 Aug 1;14(8):103238. Available from: https://www.sciencedirect.com/science/article/pii/S1878535221002537
- 20. Gothandam K, Ganesan VS, Ayyasamy T, Ramalingam S. Antioxidant potential of theaflavin ameliorates the activities of key enzymes of glucose metabolism in high fat diet and streptozotocin induced diabetic rats.

- Redox Rep [Internet]. 2019 Dec;24(1):41–50. Available from: http://dx.doi.org/10.1080/13510002.2019.1624085
- 21. Su P, Veeraraghavan VP, Krishna Mohan S, Lu W. A ginger derivative, zingerone-a phenolic compound-induces ROS-mediated apoptosis in colon cancer cells (HCT-116). J Biochem Mol Toxicol [Internet]. 2019 Dec;33(12):e22403. Available from: http://dx.doi.org/10.1002/jbt.22403
- 22. Mathew MG, Samuel SR, Soni AJ, Roopa KB. Evaluation of adhesion of Streptococcus mutans, plaque accumulation on zirconia and stainless steel crowns, and surrounding gingival inflammation in primary molars: randomized controlled trial [Internet]. Vol. 24, Clinical Oral Investigations. 2020. p. 3275–80. Available from: http://dx.doi.org/10.1007/s00784-020-03204-9
- 23. Sekar D, Johnson J, Biruntha M, Lakhmanan G, Gurunathan D, Ross K. Biological and Clinical Relevance of microRNAs in Mitochondrial Diseases/Dysfunctions. DNA Cell Biol [Internet]. 2020 Aug;39(8):1379–84. Available from: http://dx.doi.org/10.1089/dna.2019.5013
- 24. Velusamy R, Sakthinathan G, Vignesh R, Kumarasamy A, Sathishkumar D, Nithya Priya K, et al. Tribological and thermal characterization of electron beam physical vapor deposited single layer thin film for TBC application. Surf Topogr: Metrol Prop [Internet]. 2021 Jun 24 [cited 2021 Aug 10];9(2):025043. Available from: https://iopscience.iop.org/article/10.1088/2051-672X/ac0c61/meta
- 25. Aldhuwayhi S, Mallineni SK, Sakhamuri S, Thakare AA, Mallineni S, Sajja R, et al. Covid-19 Knowledge and Perceptions Among Dental Specialists: A Cross-Sectional Online Questionnaire Survey. Risk Manag Healthc Policy [Internet]. 2021 Jul 7;14:2851–61. Available from: http://dx.doi.org/10.2147/RMHP.S306880
- 26. Sekar D, Nallaswamy D, Lakshmanan G. Decoding the functional role of long noncoding RNAs (lncRNAs) in hypertension progression. Hypertens Res [Internet]. 2020 Jul;43(7):724–5. Available from: http://dx.doi.org/10.1038/s41440-020-0430-4
- 27. Bai L, Li J, Panagal M, M B, Sekar D. Methylation dependent microRNA 1285-5p and sterol carrier proteins 2 in type 2 diabetes mellitus. Artif Cells Nanomed Biotechnol [Internet]. 2019 Dec;47(1):3417–22. Available from: http://dx.doi.org/10.1080/21691401.2019.1652625
- 28. Sekar D. Circular RNA: a new biomarker for different types of hypertension. Hypertens Res [Internet]. 2019 Nov;42(11):1824–5. Available from: http://dx.doi.org/10.1038/s41440-019-0302-y
- Sekar D, Mani P, Biruntha M, Sivagurunathan P, Karthigeyan M. Dissecting the functional role of microRNA 21 in osteosarcoma. Cancer Gene Ther [Internet]. 2019 Jul;26(7-8):179–82. Available from: http://dx.doi.org/10.1038/s41417-019-0092-z
- 30. Duraisamy R, Krishnan CS, Ramasubramanian H, Sampathkumar J, Mariappan S, Navarasampatti Sivaprakasam A. Compatibility of Nonoriginal Abutments With Implants: Evaluation of Microgap at the Implant-Abutment Interface, With Original and Nonoriginal Abutments. Implant Dent [Internet]. 2019 Jun;28(3):289–95. Available from: http://dx.doi.org/10.1097/ID.0000000000000885
- 31. Parimelazhagan R, Umapathy D, Sivakamasundari IR, Sethupathy S, Ali D, Kunka Mohanram R, et al. Association between Tumor Prognosis Marker Visfatin and Proinflammatory Cytokines in Hypertensive Patients. Biomed Res Int [Internet]. 2021 Mar 16;2021:8568926. Available from: http://dx.doi.org/10.1155/2021/8568926
- 32. Syed MH, Gnanakkan A, Pitchiah S. Exploration of acute toxicity, analgesic, anti-inflammatory, and anti-pyretic activities of the black tunicate, Phallusia nigra (Savigny, 1816) using mice model. Environ Sci Pollut Res Int [Internet]. 2021 Feb;28(5):5809–21. Available from: http://dx.doi.org/10.1007/s11356-020-10938-2
- 33. Isazadehfar K, Entezariasl M, Shahbazzadegan B, Nourani Z, Shafaee Y. The Comparative Study of Ondansetron and Metoclopramide Effects in Reducing Nausea and Vomiting After Laparoscopic Cholecystectomy. Acta Med Iran [Internet]. 2017 Apr;55(4):254–8. Available from: https://www.ncbi.nlm.nih.gov/pubmed/28532137
- 34. Zamani M, Namdar B, Azizkhani R, Ahmadi O, Esmailian M. Comparing the Antiemetic Effects of Ondansetron and Metoclopramide in Patients with Minor Head Trauma. Emerg (Tehran) [Internet]. 2015 Autumn;3(4):137–40. Available from: https://www.ncbi.nlm.nih.gov/pubmed/26495402
- 35. Yi HS, Kim HS, Seo MR. Trial of Oral Metoclopramide on Diurnal Bruxism of Brain Injury [Internet]. Vol. 37, Annals of Rehabilitation Medicine. 2013. p. 871. Available from: http://dx.doi.org/10.5535/arm.2013.37.6.871
- 36. Carlisle JB, Stevenson CA. Drugs for preventing postoperative nausea and vomiting. Cochrane Database Syst Rev [Internet]. 2006 Jul 19;(3):CD004125. Available from: http://dx.doi.org/10.1002/14651858. CD004125.pub2
- 37. Pitts SR. Neither ondansetron nor metoclopramide reduced nausea and vomiting in the emergency department. Ann Intern Med [Internet]. 2014 Dec 16;161(12):JC3. Available from: http://dx.doi.org/ 10.7326/0003-4819-161-12-201412160-02003
- 38. Patanwala AE, Amini R, Hays DP, Rosen P. Antiemetic Therapy for Nausea and Vomiting in the Emergency Department [Internet]. Vol. 39, The Journal of Emergency Medicine. 2010. p. 330–6. Available from: http://dx.doi.org/10.1016/j.jemermed.2009.08.060